

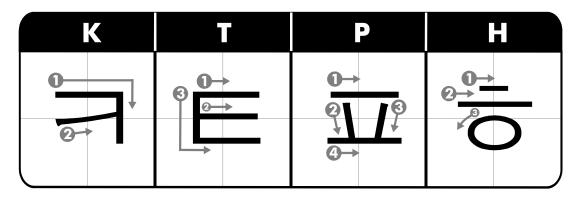
Hard Hangul Sounds

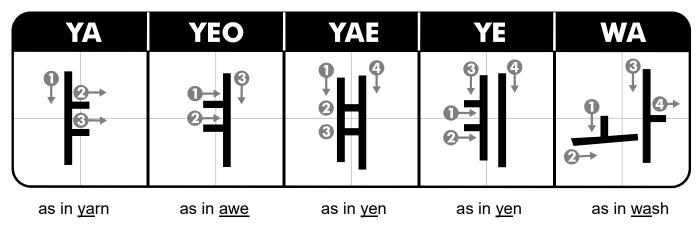


Korean building blocks

C New Hangul

In this lesson we learn four more consonants and five more vowels.





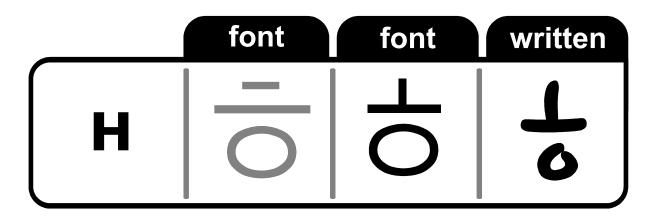
C Hangul Points

☐ C-1. The difference between # and

‡ and ‡ are both pronounced like the "ye" in "yen". In modern Korean there is no change in sound. You will see both symbols used in Korean words. Consider them just different ways of spelling. Just like in English you will have to learn the correct spelling.

☐ C-2. Written and typed versions of ㅎ

⇒ (H), will look very different depending on the font and when written. Look at how it can change.



☐ C-3. Hard and soft sounds with hangul

If you are like me, you may be a bit frustrated with how \boxminus , \sqsubset , \rightleftarrows , and \urcorner seem to shift sounds in Korean. Koreans also have a hard time explaining the exact timing of the shift of these sounds. \boxminus is a "B" sound, but there are cases where it also sounds like a "P". \sqsubset is "D", but in some cases it will be "T". \rightleftarrows is "J" but sometimes it's "CH". And finally, \urcorner is "G", but in some cases it will sound like "K".

You will find that in the beginning of a word \exists , \Box , \neg , and \neg will tend to be the "stronger" sounds like P, T, CH, and K. But they will be softer in the middle and end of words.

 π (P), π (CH), π (K) on the other hand are ALWAYS the hard sounds.

Writing Practice

To practice, first trace the light gray characters, then write each character six times.

ko	코	코			
teu		Ш			

ра	파	파			
ha		하			
sha	샤	샤			
gyeo	겨	겨			
wa	와	와			
gye	계	계			
teo	터	터			
gwa	과	과			
ryeo	려	려			

C Words You Can Write

Using just the hangul from this lesson, we can already write many Korean words.

코	丑					
nose						
화	호					
anger						

타다 to ride	타다						
∏ blood	耳						
세계	세계						
the world II-E	파티	Τ					
party	TI 71	<u>. </u>					
正 ス pizza							
노트 notebook	노토						
0肖フ story, talk	예기						
her, she	그녀						
야채	야하						
vegetables プーエ	커피						
coffee		1					
하는 heater							

C Hangul Matching

Connect the dots between each hangul and the correct Romanization.

히 •	· teu
파·	· pa
와 •	· hi
커・	·yae
<u>트</u> ・	·gye
o∦ ·	· keo
랴·	·rya
계・	· hwa
화 ·	·wa

C Hangul Practice Boxes

Use these boxes for extra writing practice.